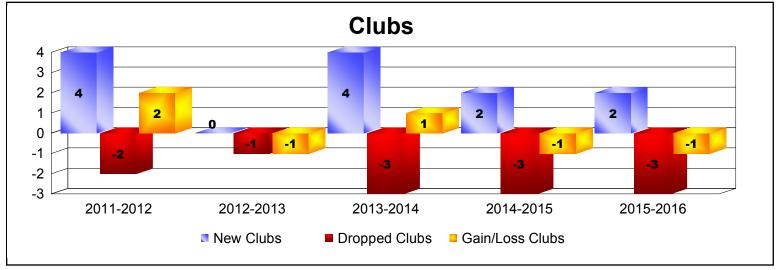
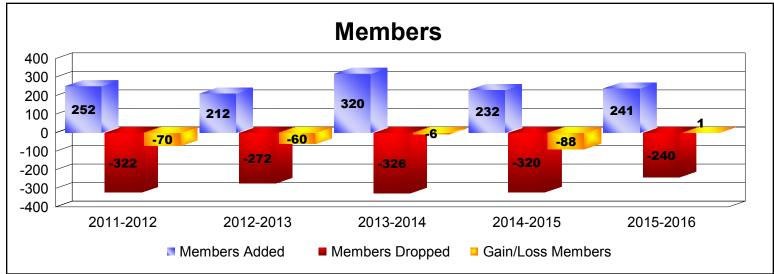
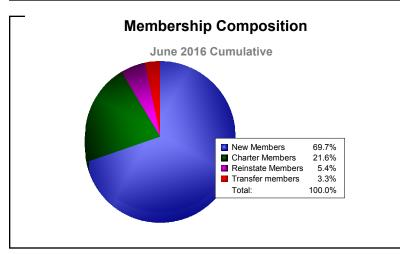
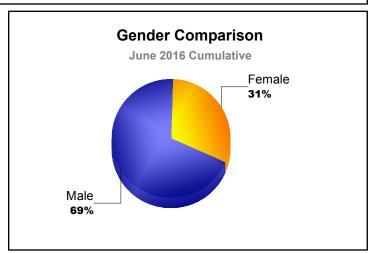
District A 711 As of June 2016 Cumulative

Year	New Clubs	Dropped Clubs	Gain/ Loss Clubs	New Members	Charter Members	Reinstate Members	Transfer Members	Total Member Added	Total Members Dropped	Gain/ Loss Members
2011-2012	4	-2	2	107	106	24	15	252	-322	-70
2012-2013	0	-1	-1	180	0	18	14	212	-272	-60
2013-2014	4	-3	1	179	114	3	24	320	-326	-6
2014-2015	2	-3	-1	160	44	12	16	232	-320	-88
2015-2016	2	-3	-1	168	52	13	8	241	-240	1
Average	2	-2	0	159	63	14	15	251	-296	-45









MBR0065 Page 1 of 1 9/15/2016 10:41:54AM